
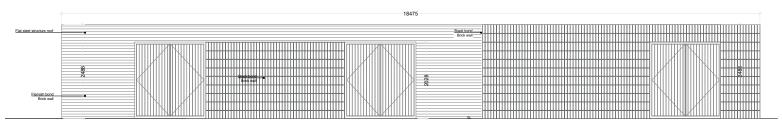


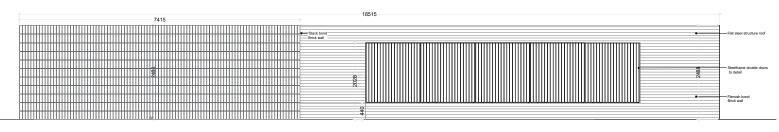
Floor Plan Type C Scale 1: 100



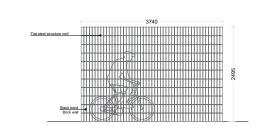
Side elevation Type C Scale 1: 100



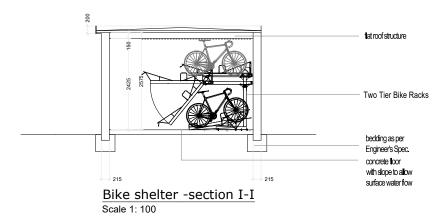
Front elevation Type C Scale 1: 100



Rear elevation Type C Scale 1: 100



Side elevation Type C Scale 1: 100





van Dijk Architects